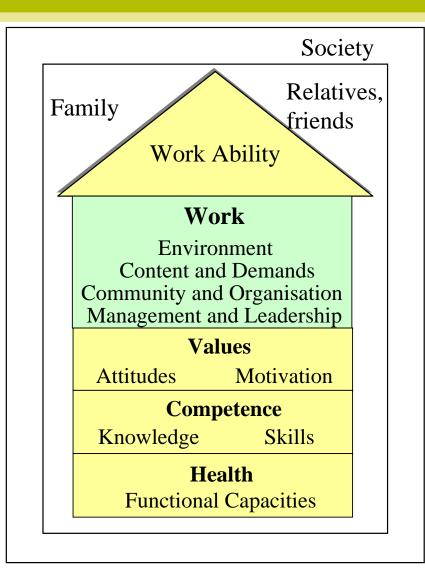


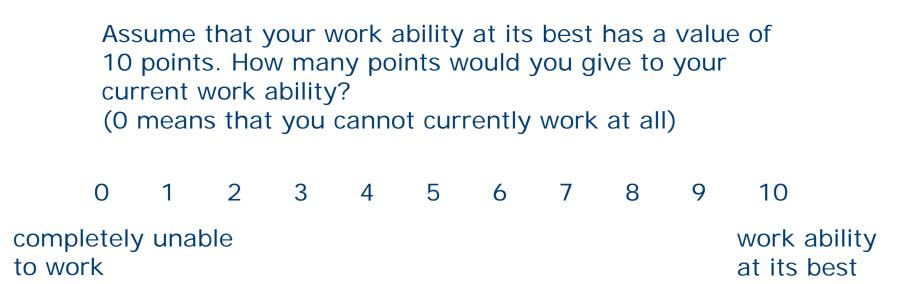
Work Ability Index (WAI)

Evidence based method for assessment of human resources related to work



Work Ability Index 7 Items Current work ability compared with the • lifetime best Work ability in relation to the demands of ٠ the job Number of current diseases diagnosed by • physician Estimated workimpairment due to diseases • Sick leave during the past year (12 months) • Own prognosis of work ability two years • from now Mental resourses • **ICOH 2003** Lea Katajarinne Finnish Institute of Occupational Health Institute of Occupational Health / Prof. Dr. Juhani Ilmarinen 3

1. Current work ability compared with the life time best

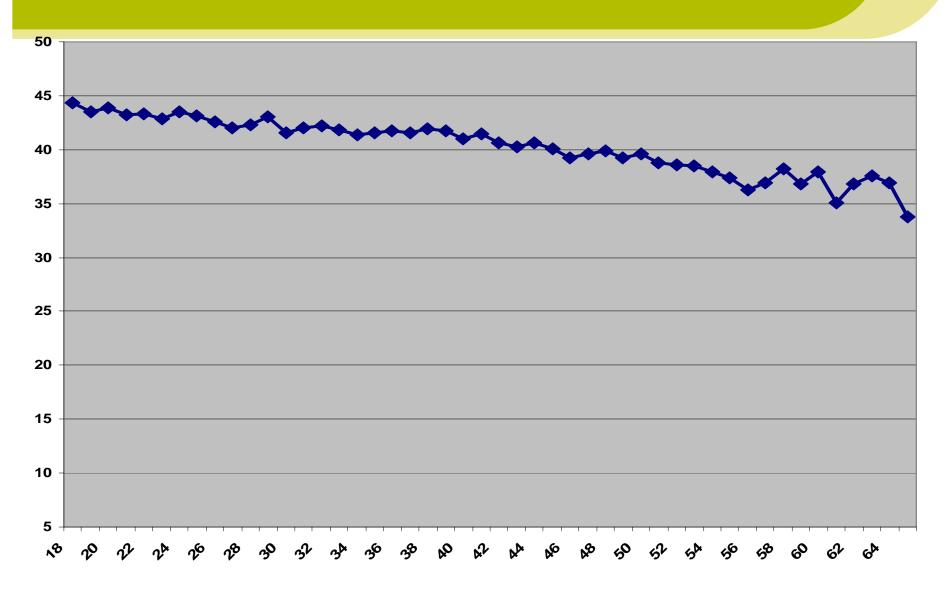


Number of current diseases diagnosed by a physician

In the following list, mark your diseases or injuries. Also indicate **whether a physician** has diagnosed or treated these diseases. For each disease, therefore, there can be 2, 1 or no alternatives circled.

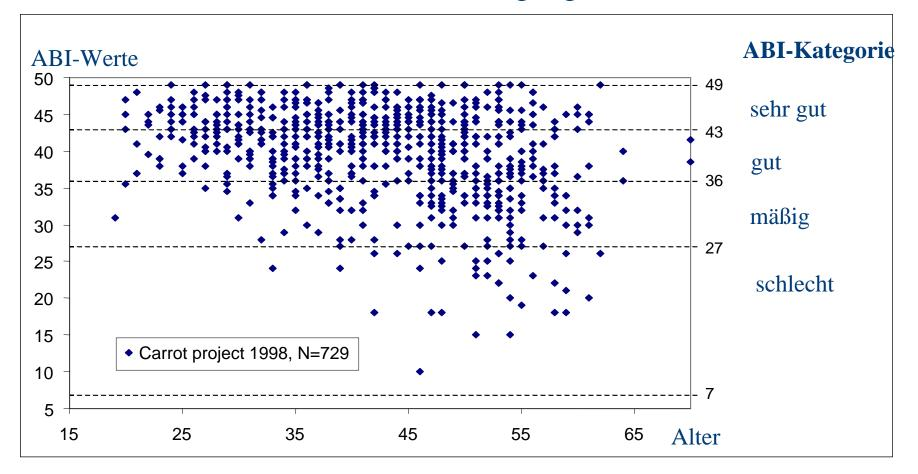
	yes		
	own	physician's	
Musculoskeletal disease	opinion	diagnosis	
05 disorder of the upper back or cervical spine, repeated instances of pain	2	1	
06 disorder of the lower back, repeated			
instances of pain	2	1	
07 (sciatica) pain radiating from back into			
the leg	2	1	
08 musculoskeletal disorder affecting the limbs (hands, feet), repeated instances			
of pain 09 rheumatoid arthritis	2	1	
10 other musculoskeletal disorder, what?	2	1	

Average Work Ability Index by age

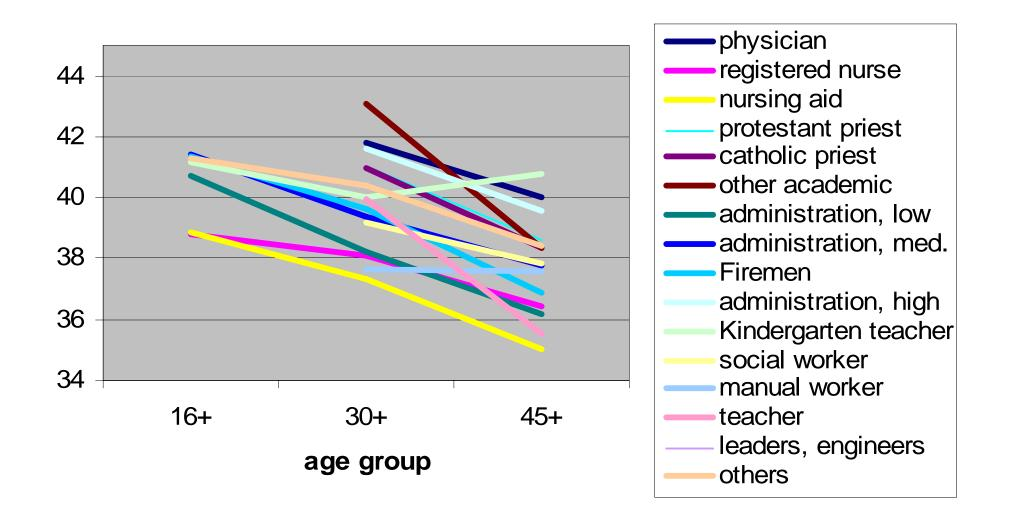


WAI in Mittleren und Kleinbetrieben

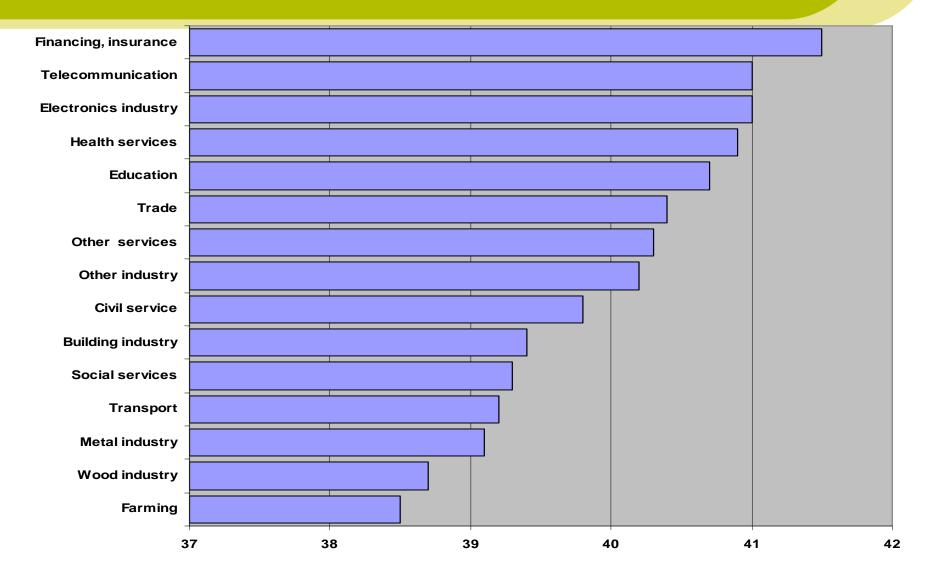
Arbeitsbewältigungs-Index (ABI)



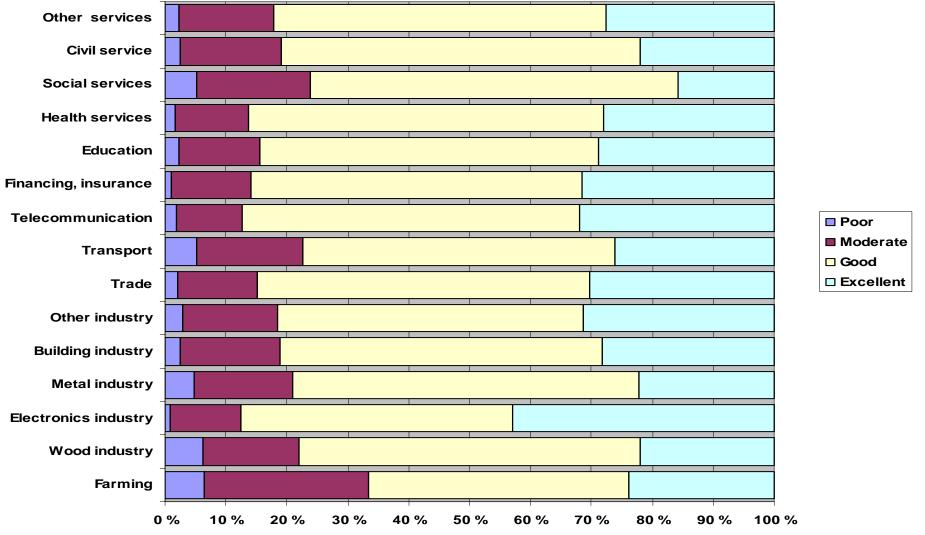
WAI (7-49)



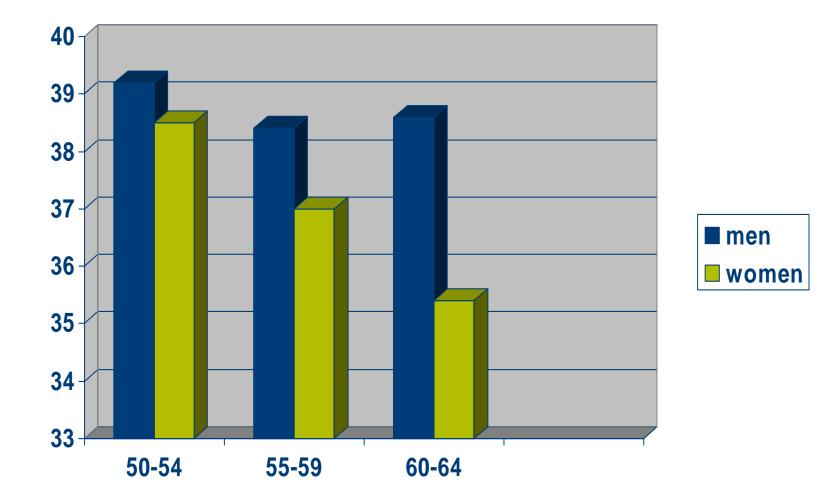
Average Work Ability Index by industrial branch. Adjusted by gender and age, (n=3704)



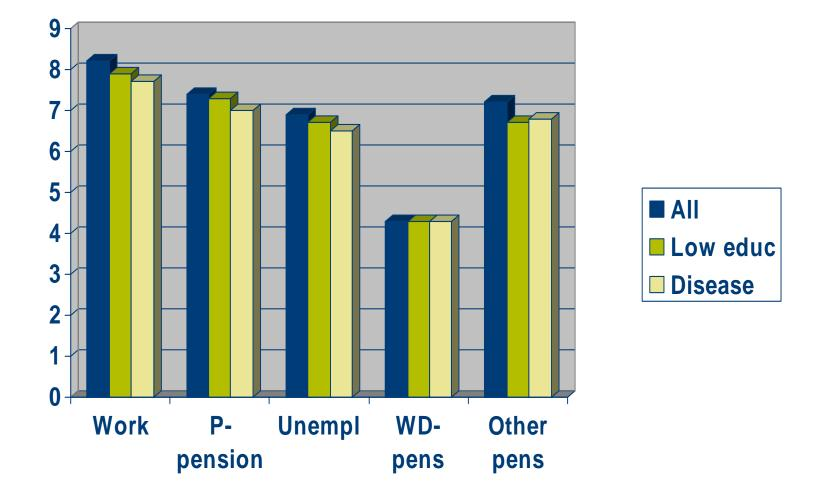
Work Ability Index classes by industrial branch, (n=3704



Work ability index (7-49) among working men and women by older age groups Gould and Polvinen, 2006



Work ability compared with lifetime best (0-10) by life phase, 55-64 years Gould and Polvinen, 2006



Correlations between Work Ability Index items in two age groups (r2 > 0.30)

Age	18-29	55-64			
WAI item	1.	1.	2.	3.	4.
2. Work ability in relation to job demands	0.41	0.60			
3. Number of current diseases		0.32			
4. Work impairment due to diseases	0.31	0.60	0.53	0.32	
5. Sick leave during the past year		0.39	0.31		0.51
6. Own prognosis of work ability two years from now		0.51	0.52		0.52
7. Mental resources Finnish Institute of Occupational Health / Prof. Dr. Juhan	0.32 Ilmarinen	0.45	0.41		13

Translations of WAI in 2006

- Finnish ***
- Swedish ***
- English ***
- German ***
- Dutch **
- Portuguese ***
- Danish *
- Chinese **
- Estonian **
- Russian *
- Hebrew **
- Italian **
- French **

- Japanese **
- Polish **
- Latvian *
- Spanish **
- Norwegian **
- Serbian **
- Hungary **
- Slovenia **
- Thai *
- Korean *
- Taiwanese (*)
- Vietnamese (*)

Next International Symposium on Work Ability

 3rd International Symposium on Work Ability, October 22-24, 2007; Hanoi, Vietnam (<u>malo-j-l@med.uoeh-</u> <u>u.ac.jp</u>)